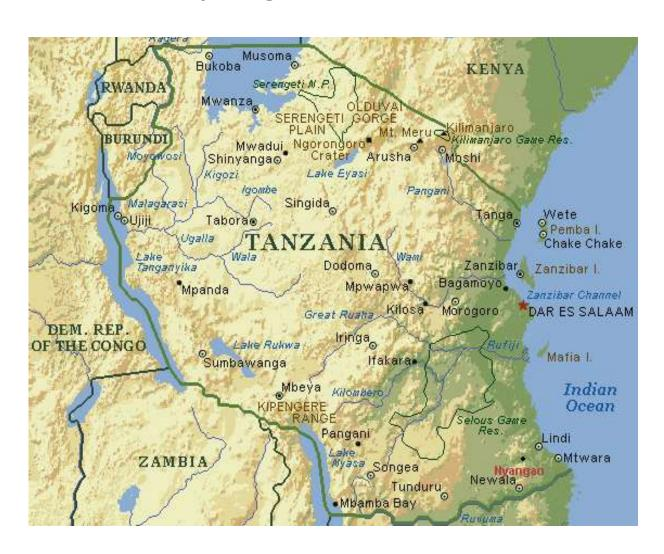

Practical ideas facilitate work in St. Walburg's Hospital, Nyangao, Tanzania

By Sr. Dr. Fausta Liundi


Geographical location of St. Walburg's Hospital, Nyangao, Tanzania





Missionary Benedictine
Sisters from Tutzing Germany
who established and run St.
Walburgs Hospital at
Nyangao, Tanzania











Preparation of nylon sutures from fishing line 4



Preparation of nylon sutures from fishing line 5



Bed for Perkins traction excercises



Hangers for IV fluids in Operation Room



Preparation of colostomy bag



Preparation of colostomy bag



Preparation of colostomy bag



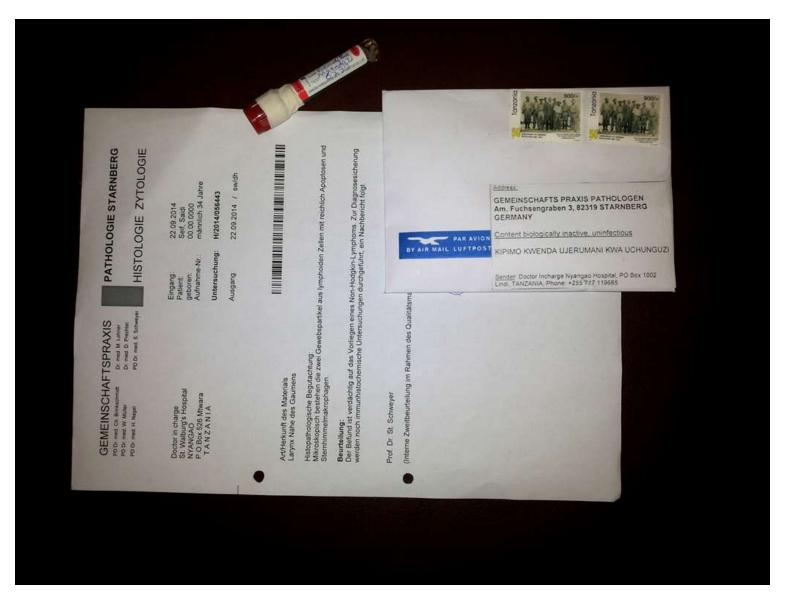
Preparation of colostomy bag



Preparation of colostomy bag



Colostomy bag in use



Histology samples sent abroad in ordinary envelope and results received by internet



Wooden stand for bottles collecting urine



Trolley with boxes containing new aluminium clipboards for patient's files





Humeca Sober Dermatome developed for LRS countries



Irrigation of contaminated wound

Our simple rules improving wounds healing (**DIVE**)

- Meticulous debridment of the wounds containing necrotic tissue (**Debridment**)
- Use of running water from the tap under strong pressure by hose for cleaning mechanically contaminated wounds (**Irrigation**)
- Keeping wounds as much as possible open for unrestricted access of air (oxygen) (Ventilation)
- Elevation of heavily injured limbs in order to decrease oedema (**Elevation**)

Surgical Team of St. Walburg's Hospital

